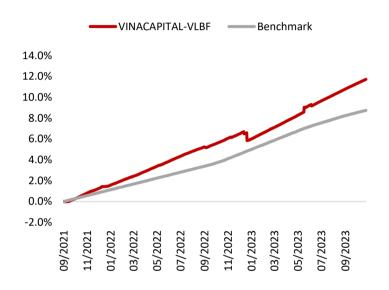
#### VINACAPITAL-VLBF

## **Investment approach**

VINACAPITAL-VLBF mainly invests in short-term fixed income securities and money market instruments to generate very stable returns while maintaining daily liquidity.

VINACAPITAL-VLBF is considered a low-risk fund suitable for investors who are looking for a safe, short and medium term investment with a higher return than short-term bank deposit rates. The target return for the fund is 4.5-5.0% per annum.

# **NAV** chart since inception

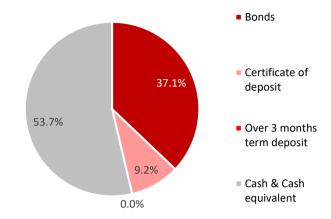


## **Fund performance**

	VINACAPITAL-VLBF	вм
Total AUM (VND billion)	59.3	
NAV/Share	11,171.3	
Oct 2023 return (%)	0.5	0.3
YTD 2023 return (%)	5.5	3.8

(NAV is net of management fee and administrative expenses)

## **Investment allocation**



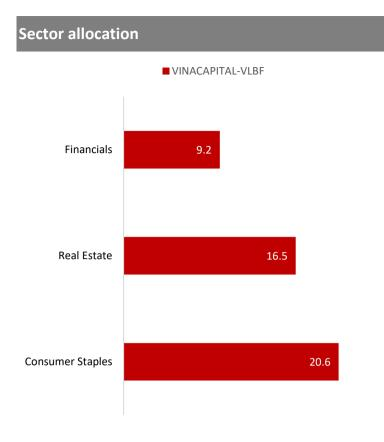
#### **Fund information**

runu iiiioiiiiatioii			
Inception	07/09/2021		
Management fee	0.9% per annum		
Subscription fee	0.0%		
Redemption fee	0.0%		
Minimum subscription	0 VND		
PIT	<=45 days: 0.1%; >45 days: 0%		
Custodian and Supervisory Bank	BIDV		
Auditor	PwC Vietnam		
Trading frequency	Daily, from Monday to Friday		
Benchmark (BM)	Average 3-month VND denominated deposit rate of VietinBank, Agribank, BIDV, and Vietcombank.		

Investor Relations: <a href="mailto:irwm@vinacapital.com">irwm@vinacapital.com</a>

Tel: +84 28 38 27 85 35

# VinaCapital Liquidity Bond Fund (VINACAPITAL-VLBF)



Top holdings					
Issuer	Name	Allocation (%)	Yield-to- maturity (%)	Duration (years)	
BAF	BAF Viet nam Agriculture JSC	17.2	10.4	1.6	
TN1	TNS HOLDINGS JSC	13.0	1.3	1.3	
FECREDIT	FE CREDIT	9.2	6.9	0.7	
VIC	Vingroup JSC	3.5	6.1	0.4	
SBT	Thanh Thanh Cong - Bien Hoa JSC	3.4	9.6	0.2	

## **Comments from Fund Manager**

The recovery in Vietnam's manufacturing sector continued to gather pace in October, evidenced by a range of economic data. On a MoM basis, manufacturing output accelerated from 1% MoM in September (which is a typical monthly growth rate figure) to a 6% MoM surge in October. Vietnam's PMI dipped from 49.7 in September to 49.6 in October as factories trimmed their output to deplete their own inventories of finished products to some extent. Meanwhile, new export orders for products grew for the third month in-a-row in October, and firms stopped laying off workers for the first time in seven months.

Regarding inflation, a 5% drop in retail petrol prices in October dampened Vietnam's headline CPI rate from 3.7% yoy in September to 3.6% in October. Food prices were essentially unchanged during the month because the continued rise in rice prices (prompted in part by India's rice export ban) was essentially offset by falling pork prices.

The VN Dong continued to depreciate in October, falling by a further 1.1% and bringing the YTD depreciation to 3.9% at end-October because of a 7% increase in the value of the US Dollar/DXY Index from July to October, as well as the fact that Vietnam's central bank cut policy interest rates by 150 bps earlier this year in contrast to the 100 bps of rate hikes by the US Federal Reserve in 2023. And SBV responded to the depreciation of the VN Dong by resuming SBV-Bill issuance in late September and in October to absorb excess liquidity from the money market, which helped support the value of the VN Dong to some degree.

In the corporate bond market, the total issuance amount reached VND 27.9 trillion, significantly higher compared to only VND 535 billion in October last year. There were 26 issuances, mainly from the banking and real estate sectors. The banking sector dominated the market with over 60% share of the total issuance value, amounting to VND 17.1 trillion. The average maturity and interest rate of these bonds were 4.2 years and 6.6%, respectively. The real estate sector also improved well, with a total issuance value of VND 8.1 trillion. The average maturity of real estate bonds was 3.4 years, and the average interest rate was at 11.3%. We also note that there were only three real estate issuers: Vinhomes (VND 5 trillion), Saigon Capital (VND 1 trillion), and Thien An Investment (over VND 2 trillion).

#### Important information

The information contained herein has been prepared by VinaCapital Fund Management Joint Stock Company (the "Company") and is subject to updating, revision, further verification and amendment without notice.

The information does not constitute and/or form part of any offer for sale or solicitation of any offer to buy or subscribe for any securities nor shall they or any part of them form the basis of or be relied on in connection with, or act as any inducement to enter into, any contract or commitment whatsoever. Forward-looking information is based on the estimates and/or opinions of the Company at the time the statements are made, and is therefore, of no obligation to be updated or corrected to changing circumstances.