ETF

Overview

VinaCapital VN100 ETF is an Exchange Traded Fund that seeks to replicate the performance of the VN100 index.

The VN100 Index is a free-float adjusted market capitalization weighted index which measures the performance of the 100 largest and most liquid stocks listed on the Ho Chi Minh City Stock Exchange (HOSE).

Why VN100 ETF?

Closer performance to the VN-Index. Exposure to large and midcap Vietnamese companies.

Approximately exposure to 85% of VN-Index.

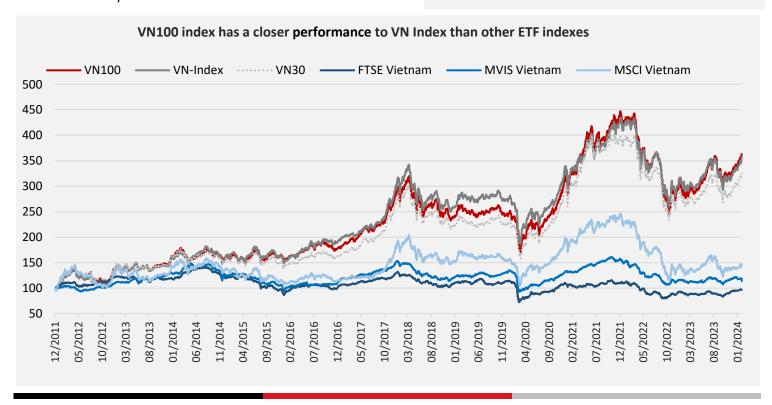
Not subject to foreign ownership limit.

VinaCapital VN100 ETF objective

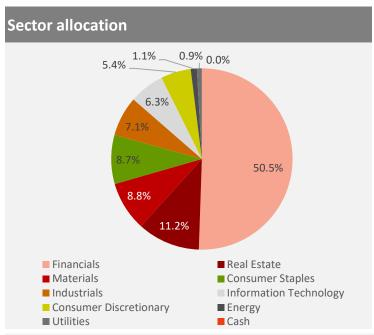
Track and replicate 95% of the VN100 Index. Target a tracking error of 0.5%.

The ETF will be rebalanced quarterly. Tracking error will be calculated weekly.

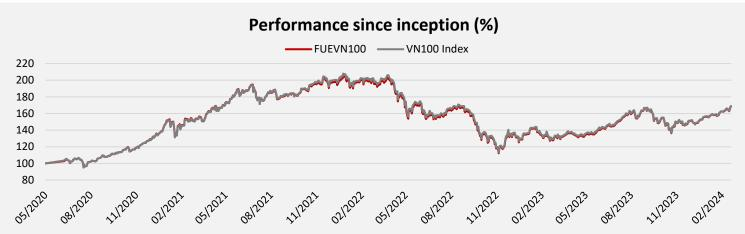
Key facts	
Fund launch date	16 June 2020
Underlying index	VN100 Index
Net assets	VND407.6 billion
Ticker	FUEVN100
Exchange	HOSE
Management fee	0.67% per annum
NAV per share	VND16,844
Share price	VND16,850
Creation Unit	One creation unit = 100,000 fund certificates
APs	BIDV Securities, Bao Viet Securities, KIS Vietnam, VietCapital Securities
Custodian, Supervisory Bank & Administrator	Bank of Investment and Development of Vietnam (BIDV)
Transfer Agent/ Registrar	Vietnam Securities Depository



VinaCapital



Top holdings						
Ticker	Sector	% NAV				
FPT	Information Technology	6.3				
HPG	Materials	5.4				
ACB	Financials	5.3				
ТСВ	Financials	5.3				
VPB	Financials	5.1				
MBB	Financials	3.8				
VNM	Consumer Staples	3.3				
VCB	Financials	3.3				
STB	Financials	3.3				
MWG	Consumer Discretionary	3.0				



_	1M	3M	6M	1Y	3Y	5 Y	Since inception
FUEVN100	7.4%	15.0%	3.3%	32.0%	11.0%		63.9%
VN100 Index	7.4%	15.0%	3.2%	31.2%	12.0%	42.8%	63.3%
VN-Index	7.6%	14.5%	2.3%	22.3%	7.2%	29.8%	46.5%
	YTD 2024	2023	2022	2021	2020	2019	2018
FUEVN100	10.2%	18.7%	-36.3%	45.8%			
VN100 Index	10.2%	18.2%	-36.6%	47.9%	21.6%	3.3%	-11.7%
VN-Index	10.9%	12.2%	-32.8%	35.7%	14.9%	7.7%	-9.3%
Fund characteristic			FUEVN100		VN-Index	VN30 Index	
P/E (x)				13.3		16.2	12.6
P/B (x)				2.2		1.8	1.7
Dividend yield (%	5)			1.5		1.6	1.7
No. of equities				70		417	30
Tracking error (%	.)			0.40			