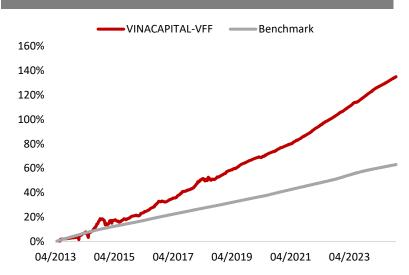
## VINACAPITAL-VFF

## **Investment approach**

- Invests mainly in corporate bonds of companies listed on the stock market with high credit quality and stable cash flows, achieving high credit ratings according to our internal credit rating system.
- Diversified industries in the investment portfolio.
- Active management balances risk and return.

# **NAV Growth since inception**



The performance data featured represents past performance, which is no guarantee of future results. Investment return and principal value of an investment will fluctuate; therefore, you may have a gain or loss when you sell your fund units. Current performance may be higher or lower than the performance data quoted.

# Fund performance

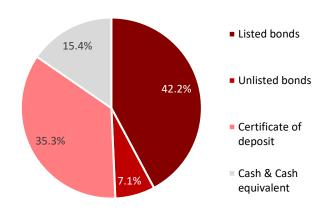
	VINACAPITAL-VFF	ВМ
Total AUM (VND billion)	1,650.1	
NAV/Share	23,515.1	
Oct 2024 return (%)	0.5	0.4
YTD 2024 return (%)	5.4	4.0
3-year annualized return (% p.a.)	7.7	5.4
5-year annualized return (% p.a.)	7.2	5.1
Annualized return since inception (% p.a	.) 7.7	4.3
Cumulative return since inception (%)	135.2	63.1

Investor Relations: irwm@vinacapital.com

Tel: +84 28 38 27 85 35

#### **Investment Allocation**

#### % Total NAV



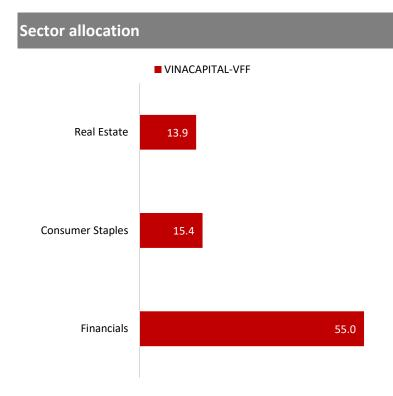
#### **Fund information**

Inception	1/4/2013			
Management fee	0.95% per annum			
Subscription fee	0.0%			
Redemption fee	2.0% < 12 months			
	0.5% >= 12 months			
	0.0% >= 24 months			
PIT	0.1%			
Custodian and Supervisory Bank	Standard Chartered Bank Ltd. (Vietnam)			
Auditor	PwC Vietnam			
Trading frequency	Twice a week, every Tuesday & Thursday			
Benchmark (BM)	Average 12-month VND denominated deposit rate by four SOCBs, namely VietinBank, Agribank, BIDV, and Vietcombank.			

(SOCBs: State-owned Commercial Banks)

#### **Portfolio statistics**

Duration (years)	1.1
Yield-To-Maturity (%)	7.3



#### Top holdings Allocation Effective **Duration** Securities Name (%)Yield (%) (years) **Techcom Securities JSC TCBS** 8.0 7.1 0.9 MSN Masan Group Corporation 7.9 8.8 2.8 **HDB** HDBank ISC 7.9 7.5 4.7 Rox Key Holdings JSC TN1 6.6 7.7 0.2 Masan Meatlife 5.7 8.2 MML 1.6 Corporation

#### **Comments from Fund Manager**

This year, Vietnam's economy has been almost entirely supported by the recovery of the country's manufacturing sector, from essentially no growth in 10M23 to nearly 9.6% yoy growth in 10M24. This was inturn driven by surging tech exports, especially to the US, to which computer and electronics exports were up 42% yoy in 10M24 and total exports recovered from a 15% drop in 10M23 to a 25% surge in 10M24.

Consumption growth and sentiment among local consumers has remained modest throughout 2024. Consequently, real retail sales growth (excluding the impact of inflation) dropped from 7.3% in 10M23 to 4.6% in 10M24, despite a 41% yoy surge in foreign tourist arrivals this year (which we estimate accounted for about 10% of Vietnam's retail sales, pre-COVID).

October witnessed a large depreciation of the VND, by nearly 3% during the month (and by 4.4% YTD as of end-October), as the anticipated election of Donald Trump pushed up the US Dollar/DXY Index by 3.3% in October. That depreciation prompted the State Bank of Vietnam (SBV) to drain USD 5b out the country's interbank market in October and offer to sell US Dollars to the country's commercial banks. However, we believe it is unlikely that the SBV would actually sell more of its US Dollar FX reserves, given that they currently stand below three months' worth of imports.

In the corporate bond market, the total issuance value in October reached VND 31.21 trillion, a slight decrease of 6.8% compared to the same period last year. The banking sector continued to hold the largest share, with VND 17.5 trillion issued, accounting for approximately 56.1% of the total issuance, with an average yield of 5.9% and an average maturity of 5.5 years. The next largest sector was automobile manufacturing, with an issuance value of VND 6 trillion from Vinfast, an average yield of 13.5% and an average maturity of 2.5 years. The issuance value for the real estate sector reached VND 2.84 trillion, with Vinhomes issuing VND 2 trillion at a yield of 12% and a maturity of 3 years. The remaining issuance values include tourism (VND 2.58 trillion), consumer goods (VND 1 trillion), and others (VND 1.29 trillion).

Monthly returns													
	Jan	Feb	Mar	Apr	May	Jun	Jul	Aug	Sep	Oct	Nov	Dec	YTD
2022	0.8%	0.6%	0.7%	0.7%	0.8%	0.5%	0.6%	0.6%	0.7%	0.6%	0.8%	0.4%	8.0%
2023	0.7%	0.6%	0.7%	0.7%	0.8%	0.3%	0.5%	0.8%	0.7%	0.7%	0.7%	0.6%	8.0%
2024	0.7%	0.6%	0.5%	0.5%	0.5%	0.5%	0.5%	0.5%	0.5%	0.5%			5.4%

#### Important informatio

The information contained herein has been prepared by VinaCapital Fund Management Joint Stock Company (the "Company") and is subject to updating, revision, further verification and amendment without notice.

The information does not constitute and/or form part of any offer for sale or solicitation of any offer to buy or subscribe for any securities nor shall they or any part of them form the basis of or be relied on in connection with, or act as any inducement to enter into, any contract or commitment whatsoever. Forward-looking information is based on the estimates and/or opinions of the Company at the time the statements are made, and is therefore, of no obligation to be updated or corrected to changing circumstances.